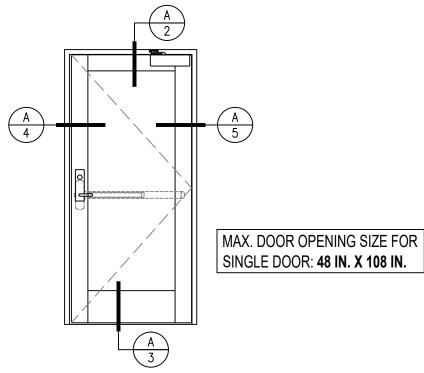
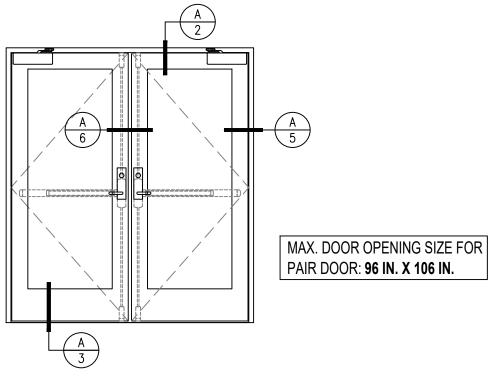
GPX ARCHITECTURAL SERIES FIRE RESISTIVE SINGLE DOOR WITH SUPERLITE II-XL 60



GPX ARCHITECTURAL SERIES FIRE RESISTIVE PAIR DOOR WITH SUPERLITE II-XL 60





100 N. HILL DR. SUITE 12 BRISBANE, CA 94005

TEL: (415) 824-4900 FAX: (415) 824-5900

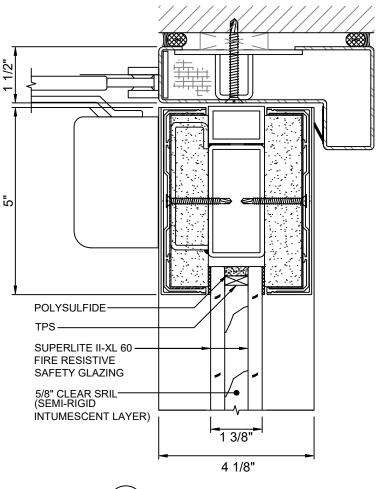
GPX ARCHITECTURAL SERIES
60 MINUTE FIRE RESISTIVE

1 of _6

These details are subject to change without notice.

NOT TO SCALE

SHEET:



A DOOR TOP RAIL
2 WITH SUPERLITE II-XL 60



100 N. HILL DR. SUITE 12 BRISBANE, CA 94005

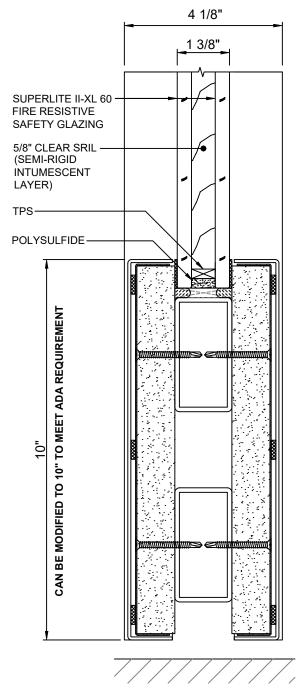
TEL: (415) 824-4900 FAX: (415) 824-5900 GPX ARCHITECTURAL SERIES 60 MINUTE FIRE RESISTIVE

SHEET:

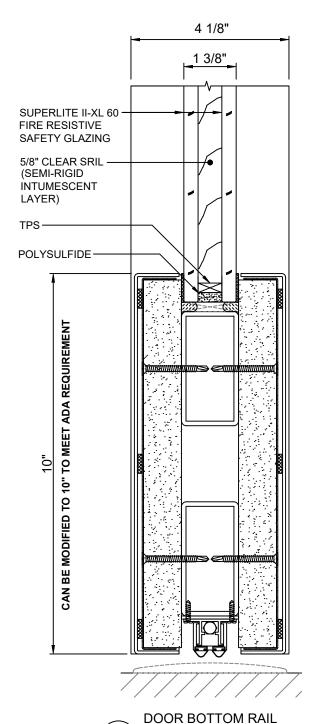
2 of _6_

These details are subject to change without notice.

WITH & WITHOUT THRESHOLD







A WITH THRESHOLD

WITH SUPERLITE II-XL 60



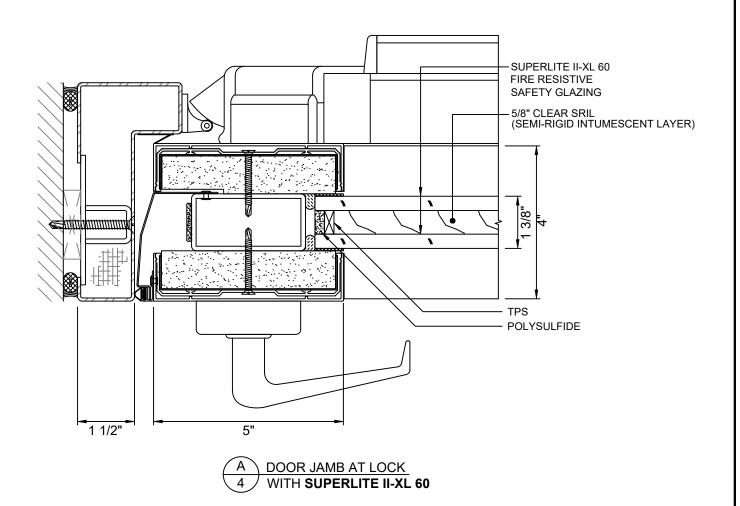
100 N. HILL DR. SUITE 12 BRISBANE, CA 94005

TEL: (415) 824-4900 FAX: (415) 824-5900 GPX ARCHITECTURAL SERIES 60 MINUTE FIRE RESISTIVE

SHEET:

3 OF 6

These details are subject to change without notice.





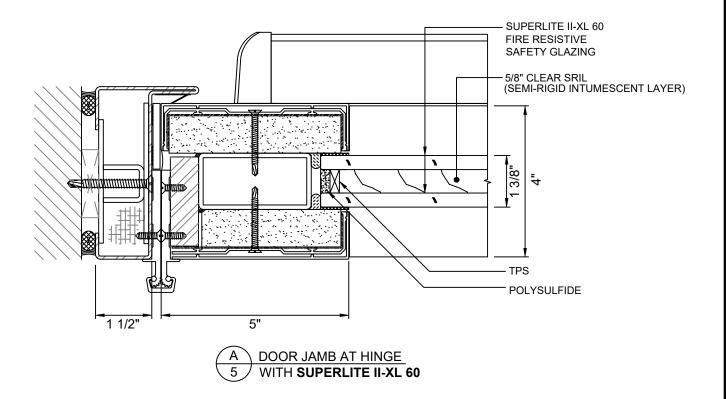
100 N. HILL DR. SUITE 12 BRISBANE, CA 94005

TEL: (415) 824-4900 FAX: (415) 824-5900 GPX ARCHITECTURAL SERIES 60 MINUTE FIRE RESISTIVE

SHEET:

4 of 6

These details are subject to change without notice.





100 N. HILL DR. SUITE 12 BRISBANE, CA 94005

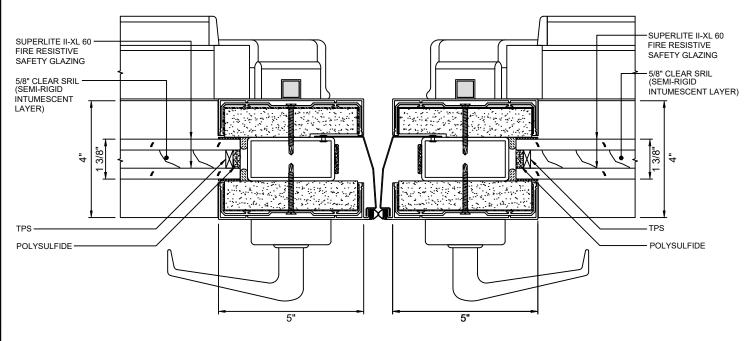
TEL: (415) 824-4900 FAX: (415) 824-5900


GPX ARCHITECTURAL SERIES
60 MINUTE FIRE RESISTIVE

SHEET:

<u>5</u> of <u>6</u>

These details are subject to change without notice.







100 N. HILL DR. SUITE 12 BRISBANE, CA 94005

TEL: (415) 824-4900 FAX: (415) 824-5900

GPX ARCHITECTURAL SERIES
60 MINUTE FIRE RESISTIVE

SHEET:

6 OF 6

These details are subject to change without notice.